Make Music Cards









Choose instruments, add sounds, and press keys to play music.

Make Music Cards

Try these cards in any order:

- Play a Drum
- Make a Rhythm
- Animate a Drum
- Make a Melody
- Play a Chord
- Surprise Song
- Beatbox Sounds
- Record Sounds
- Play a Song

Play a Drum

Press a key to make a drum sound.



Play a Drum

scratch.mit.edu

GET READY



Choose a backdrop.

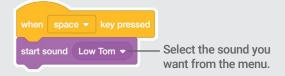




Choose a drum.



ADD THIS CODE



TRY IT



Press the **space** key on your keyboard.

Make a Rhythm

Play a loop of repeating drum sounds.





口))



⟨⟨\|



Make a Rhythm

scratch.mit.edu

GET READY



Choose a backdrop.





Choose a drum from the Music category.





To see just the music sprites, click the **Music** category at the top of the Sprite Library.

ADD THIS CODE



TRY IT



Press the **space** key on your keyboard.

Animate a Drum

Switch between costumes to animate.







Animate a Drum

scratch.mit.edu

GET READY





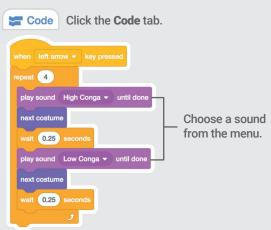
Costumes

Click the Costumes tab to see the costumes.

You can use the paint tools to change colors.



ADD THIS CODE




TRY IT



Press the left arrow key on your keyboard.

Make a Melody

Play a series of notes.



Make a Melody

scratch.mit.edu

GET READY



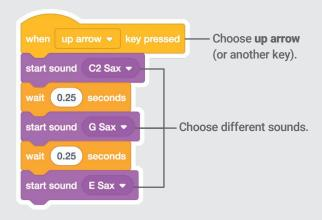
Choose an instrument, like Saxophone.





To see just the music sprites, click the **Music** category at the top of the Sprite Library.

ADD THIS CODE




TRY IT



Press the **up arrow** key.

Play a Chord

Play more than one sound at a time to make a chord.



Play a Chord

scratch.mit.edu

GET READY



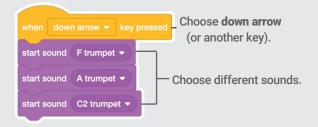
Choose an instrument, like **Trumpet**.





To see just the music sprites, click the **Music** category at the top of the Sprite Library.

ADD THIS CODE



TRY IT

•

Press the down arrow key.

TIP



Use play sound until done to play sounds one after another.

Surprise Song

Play a random sound from a list of sounds.





⟨⟨\



口))



Surprise Song

scratch.mit.edu

GET READY



Choose and instrument, like Guitar.

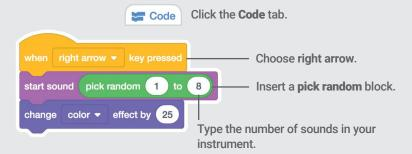




Click the **Sounds** tab to see how many sounds are in your instrument.



ADD THIS CODE



TRY IT



Beatbox Sounds

Play a series of vocal sounds.





Beatbox Sounds

scratch.mit.edu

GET READY



Choose the Microphone sprite.

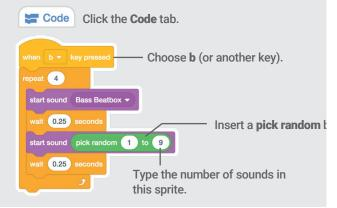




Click the **Sounds** tab to see how many sounds are in your instrument.



ADD THIS CODE



TRY IT

B Press the B key to start.

Record Sounds

Make your own sounds to play.






Record Sounds

scratch.mit.edu

GET READY









Choose any sprite.







Click the Record button to record a short sound.

ADD THIS CODE



TRY IT



Press the C key to start.

Play a Song

Add a music loop as background music.



Play a Song

scratch.mit.edu

GET READY



Choose a sprite, like Speaker.



(1) Sounds Click the Sounds tab.



Choose a sound from the Loops category, like Drum Jam.

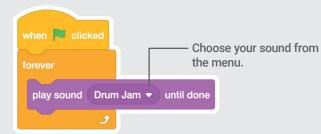


To see just the music loops, click the Loops category at the top of the Sounds Library.

ADD THIS CODE



Click the Code tab.



TRY IT

Click the green flag to start.

